
## FXLuminaire.

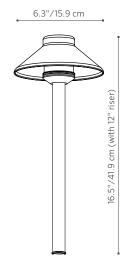
#### Path and Area Lights



The JS is a solid path light built to last in the harshest environments and provide efficient illumination. Available in both 1 and 3 LED with the ability to emit soft light that's functional and beautiful, the JS is an excellent path light for many applications.

### JS: Path Light

| NUMBER OF LEDS:             | 1              | 3              | ZDC            |
|-----------------------------|----------------|----------------|----------------|
| HALOGEN LUMEN EQUIVALENT:   | 10 Watt        | 20 Watt        | 10 Watt        |
| USEFUL LED LIFE (L70):      | 50,000 hrs avg | 50,000 hrs avg | 50,000 hrs avg |
| INPUT VOLTAGE:              | 10 to 15V      | 10 to 15V      | 11 to 15V      |
| VA TOTAL*:                  | 2.4            | 4.5            | 7.2            |
| WATTS USED:                 | 2.0            | 4.2            | 6.0            |
| LUMENS PER WATT (EFFICACY): | 19             | 25             | 20             |
| TOTAL LUMENS:               | 39             | 103            | 66             |
| CRI (Ra):                   | 86             | 67             | 85             |
| CCT:                        |                |                |                |
| AMBER FILTER                | 2700K          | 2700K          | N/A            |
| FROSTED FILTER              | 3900K          | 3900K          | N/A            |
| GREEN FILTER                | 4500K          | 4500K          | N/A            |
| BLUE FILTER                 | 5200K          | 5200K          | N/A            |



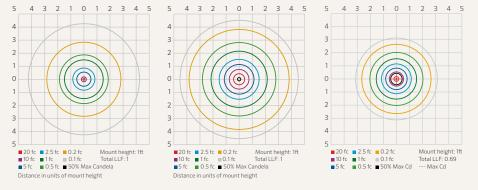
\*(Use this number to size the transformer)

#### INTEGRATED LED

#### ORDERING INFORMATION

# JS: Path Light

| FACT   | ORY INSTALLED O                             | OPTIONS (TOP + RISER A  | SSEMBLY): O                                       | rder 1 + 2 + 3              | + 4 (Optional) + 5 + 6 + 7   | METALS   |
|--|---|---|---|-----------------------------|--|--|
| Step   | Description                                 | Code  |   |                             |  | AT = Antique Tumbled*<br>(On Brass/Copper)       |
| 1  | TOP ASSEMBLY                                | JSLEDTA   |   |                             |  |  |
| 2  | TOP FINISH                                  | AB*, AT*, CU, NP*, WG, F\   | N, AL, BZ, DG, V                                  | VI, SB, FB                  |  | <b>AB</b> = Antique Bronze*<br>(On Brass/Copper) |
| 3  | RISER TYPE                                  | G   |   |                             |  |  |
| 4  | LUXOR OPTION                                | ZD, ZDC <sup>†</sup> (Color)  |   |                             |  | <b>CU</b> = Copper                               |
| 5  | LAMP  | 1LED, 3LED,†  | <pre>POWDER COAT</pre>                            |                             |  |  |
| 6  | RISER HEIGHT                                | 8RA, 12RA, 18RA, 24RA, 3  |   |                             |  |  |
| 7  | FINISH                                      | AT*, AB*, CU, NP*, WG, F\   | AT*, AB*, CU, NP*, WG, FW, AL, BZ, DG, WI, SB, FB |                             |  |  |
| <b>JSLED</b><br>† Fixtu  | TA-FB + G-ZD-1LEI<br>res specified with ZD( | y-Top Finish + Riser Type-L<br>D-18RA-FB<br>C Technology™ are available or<br>f LEDs when ordering. |   |                             |  | <b>WG</b> = White Gloss <b>FW</b> = Flat White   |
|  |   | TIONS: Order Individu   | ally  |                             |  |  |
|  | ting Options                                |   |   |                             |  | <b>AL</b> = Almond                               |
| Long Slot Spike (250015840000) 2.5" x 10" Included >   |   |   |   | <b>BZ</b> = Bronze Metallic |  |  |
| SuperJ   | -Box (SJ-XX**) 2.5" >                       | < 12"   |   | Y                           |  | <b>DG</b> = Desert Granite                       |
| Post M   | lount (PM-XX**) 2.5'                        | " x 13"   | ₩   | ₩                           |  | <b>WI</b> = Weathered Iron                       |
| Versa B  | Box (VB-050-XX**) 2                         | 2.2" x 1.5"   | -   |                             |  |  |
| 3-Pron   | g Spike (250020020                          | 0000) 5.1" Diam. x 9.0" tall  | Long<br>Slot Spike                                | Super<br>J-Box XX**         | Post Mount<br>XX**   | <b>SB</b> = Sedona Brown                         |
| EXAMPLE: 753900 = Super Slot Spike   |   |   |   |                             | <b>FB</b> = Flat Black   |  |
| рнот   | OMETRICS:                                   |   |   |                             |  |  |
| JS 1LED ISOFOOTCANDLE PLOT JS 3LED ISOFOOTCANDLE PLOT JS ZDC ISOFOOTCANDLE PLOT<br>5 4 3 2 1 0 1 2 3 4 5 5 4 3 2 1 0 1 2 3 4 5 5 4 3 2 1 0 1 2 3 4 5 |   |   |   |                             | The JS and G-riser include choice<br>of LED board, riser size and finisl<br>3 ft. lead wire and Long Slot Spik |  |
| 5  | 4 3 2 1 0 1 2                               |   | 0 1 2 3 4   | 5 5 4 3                     | 2 1 0 1 2 3 4 5  | All JS path lights com                           |



Beam angle is calculated using LM-79 method for SSL Luminaires: "Beam angle is defined as two times the vertical angle at which the intensity is 50% of the maximum." LISTED

3YJ8

00

standard with amber,

green, blue and

frosted filters

Note: Only the copper portions of the

brass pieces remain natural, except on

path lights are powder coated. The

Antiqued or Nickel-plated finishes.

% of the maximum."